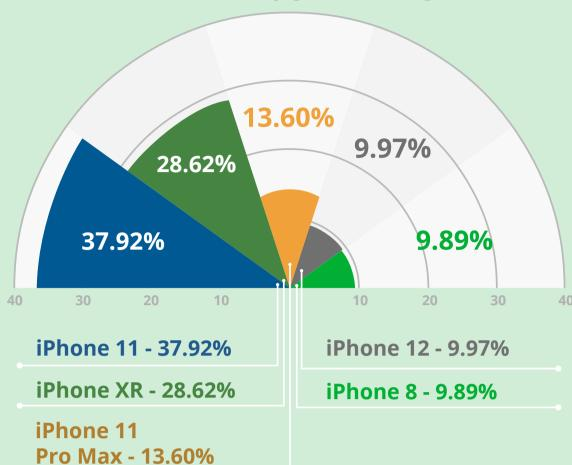


Mobile Trade-in and Upgrade Industry Trends

Q3 2022 SUMMARY



Top 5 Devices Received from Trade-in and Upgrade Programs



Trade-in Value (TIV)



Money in Customers' Hands




\$970M

was returned to U.S. customers through trade-in and buyback programs

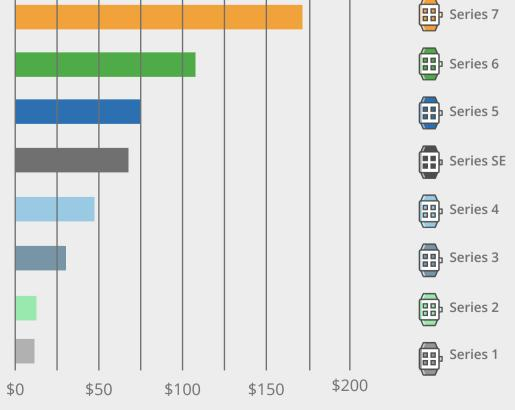
Average Age of Device at Trade-in or Upgrade







Apple Watches Average Trade-in Value



Read the Q3 Trends Blog

